



DATA BRIEF NO. 97 | SEPTEMBER 2021

Massachusetts Residents Struggle to Afford High Healthcare Costs; Worry About Affording Care, Leading to Support for Government Actions to Address High Healthcare Costs

Key Findings

A survey of more than 1,150 Massachusetts adults, conducted from May 7, 2021 to May 25, 2021, found that:

- More than half (51%) experienced healthcare affordability burdens in the past year;
- Almost 3 in 4 (74%) are worried about affording healthcare in the future;
- Over half (51%) are worried about affording treatment for COVID-19 if they need it; and
- Across party lines, respondents express strong support for government-led solutions.

Survey context: During the survey period, Massachusetts residents were in phase four of the state's reopening plan and the state was at a high point of vaccines being delivered daily. Hospitalizations and deaths had been declining for several months, and residents were beginning to re-enter the world in greater numbers. Massachusetts had been hit early and hard by the COVID-19 pandemic, and unemployment claims peaked at the end of March 2020 at 181,423 claims a week.

A RANGE OF HEALTHCARE AFFORDABILITY BURDENS

Like many Americans, Massachusetts adults currently experience hardship due to high healthcare costs. All told, more than half (51%) of Massachusetts adults experienced one or more of the following healthcare affordability burdens in the prior 12 months:

1) BEING UNINSURED DUE TO HIGH PREMIUM COSTS

• More than one-third (37%) of uninsured adults cited "too expensive" as the major reason for not having coverage, far exceeding other reasons like "don't need it" and "don't know how to get it."

2) DELAYING OR FORGOING HEALTHCARE DUE TO COST

Nearly half (46%) of Massachusetts adults encountered one or more barriers to getting healthcare during the prior 12 months due to cost:

- 27%-Skipped needed dental care
- 25%—Delayed going to the doctor or having a procedure done
- 22%-Cut pills in half, skipped doses of medicine or did not fill a prescription¹
- 21%-Skipped a recommended medical test or treatment
- 18%-Avoided going to the doctor or having a procedure done altogether
- 17%—Had problems getting mental healthcare or addiction treatment

Moreover, cost was the second most frequently cited reason for not getting needed medical care, after difficulty getting an appointment. Cost was also more frequently cited than other barriers like transportation and lack of childcare.

Of the various types of medical bills, the ones most frequently associated with an affordability barrier were those associated with doctor visits, prescription drugs and dental services. The high prevalence of affordability burdens for doctor visits and prescription drugs likely reflects the frequency with which Massachusetts residents seek these services. Trouble paying for dental bills likely reflects lower rates of coverage for these services.

3) STRUGGLING TO PAY MEDICAL BILLS

Other times, Massachusetts adults got the care they needed but struggled to pay the resulting bill. More than 1 in 4 (**26**%) of Massachusetts adults experienced one or more of these struggles to pay their medical bills:

- 9%—Were contacted by a collection agency
- 9%–Used up all or most of their savings
- 9%-Were unable to pay for basic necessities like food, heat or housing
- 7%-Borrowed money, got a loan or another mortgage on their home
- 7%-Racked up large amounts of credit card debt
- 6%–Were placed on a long-term payment plan

HIGH LEVELS OF WORRY ABOUT AFFORDING HEALTHCARE IN THE FUTURE

Massachusetts adults also exhibit high levels of worry about affording healthcare in the future. Overall, 3 in 4 (74%) report being "worried" or "very worried" about affording some aspect of healthcare in the future, including:

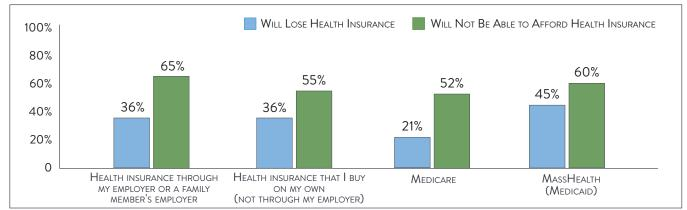
- 63%—Cost of affording nursing home or home care services
- 61%—Medical costs when elderly
- 60%-Health insurance will become unaffordable
- 58%-Medical costs in the event of a serious illness or accident
- 53%-Cost of dental care
- 47%-Prescription drugs will become unaffordable
- 35%—Losing health insurance

While two of the most common worries—affording the cost of nursing home or home care services and medical costs when elderly—are applicable solely to an older population, they were most frequently reported by respondents ages 25-44. This finding indicates that residents may be worried about affording the cost of care for aging parents, in addition to themselves.

Furthermore, **35%** of respondents of all ages are "worried" or "very worried" about losing their health insurance. These concerns vary by type of insurance coverage, with people covered through Medicaid and those with employer-sponsored insurance being most concerned about losing their coverage. Concerns about affording health insurance exceeded fears about losing coverage across all insurance types (see Figure 1). Across every insurance type, over half of respondents are "worried" or "very worried" about not being able to afford health insurance in the future.

In addition to affordability worries, Massachusetts residents were asked about their top worries related to the COVID-19 crisis.² When asked about "affording treatment of coronavirus/COVID-19 if you need it," **51%** of respondents reported being somewhat or very worried.

Figure 1



Worry about Losing and Affording Health Insurance, by Coverage Type

Source: 2021 Poll of Massachusetts Adults, Ages 18+, Altarum Healthcare Value Hub's Consumer Healthcare Experience State Survey Note: Responses from people who individually purchased health insurance numbered fewer than 100, the threshold to produce a reliable result. Use this estimate with caution.

WORRY ABOUT AFFORDING HEALTHCARE IN THE FUTURE VARIES ACROSS RACIAL/ETHNIC GROUPS AND INCOME LEVELS

Black/African American and Hispanic/Latino residents, people with household incomes of less than \$100,000 per year and people living in the Boston region are most worried about affording coverage and care (see Table 1). It is important to note, however, that large percentages of respondents in all other groups report being "worried" or "very worried."

Table 1

Percent Worried or Very Worried, by Race/Ethnicity, Income and Region

RACE/ETHNICITY	ANY HEALTHCARE AFFORDABILITY WORRY
Black/African American	80%
Hispanic/Latino	79%
White	73%
Other Race (Asian, Native American/Native Alaskan, Native Hawaiian/Pacific Islander)	67%
Ілсоме	
Less Than \$50,000	78%
\$50,000 - \$75,000	77%
\$75,001 - \$99,999	78%
More Than \$100,000	68%
REGION	
Boston	79%
Northeast	73%
Southeast	71%
CENTRAL AND WEST	76%

Source: 2021 Poll of Massachusetts Adults, Ages 18+, Altarum Healthcare Value Hub's Consumer Healthcare Experience State Survey

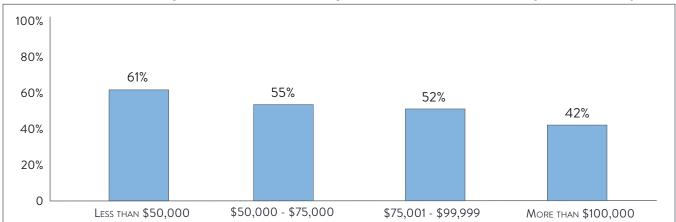
DIFFERENCES IN HEALTHCARE AFFORDABILITY BURDENS

The survey also revealed income differences in how Massachusetts adults experience healthcare affordability burdens.

Affordability burdens affect families quite far up the income ladder, with almost half (42%) of residents with household incomes of \$100,000 or more struggling to afford healthcare in the past 12 months (see Figure 2). Massachusetts residents earning less than $50,000^3$ face the greatest burden, with 61% reporting affordability problems.

Figure 2

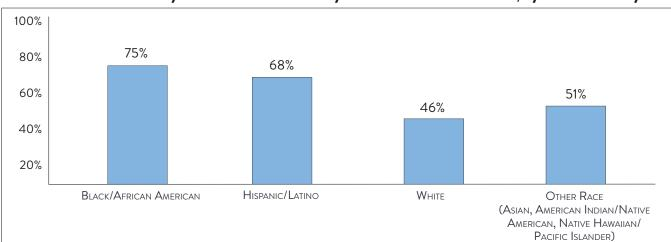




Source: 2021 Poll of Massachusetts Adults, Ages 18+, Altarum Healthcare Value Hub's Consumer Healthcare Experience State Survey

Given the evidence surrounding health disparities in the U.S., it is unsurprising-but troubling-that Massachusetts residents who identify as Black/African American and Hispanic/Latino are most likely to have experienced at least one healthcare affordability burden in the last 12 months (see Figure 3).

Figure 3



Percent of Adults with Any Healthcare Affordability Burden in Prior 12 Months, by Race/Ethnicity

Source: 2021 Poll of Massachusetts Adults, Ages 18+, Altarum Healthcare Value Hub's Consumer Healthcare Experience State Survey

Note: Respondents from the Asian, American Indian/Native Alaskan, Native Hawaiian/Pacific Islander racial groups have been combined due to low response rates. We regret that we were not able to provide reliable estimates for each group to better represent the diverse communities of Massachusetts.

Additionally, residents of the Boston region most frequently report healthcare affordability burdens, likely contributing to higher rates of forgoing needed care (see Figure 4 and Table 2). Still, large percentages of respondents in all other Massachusetts regions report healthcare affordability problems and rationing their care.

Figure 4





Source: 2021 Poll of Massachusetts Adults, Ages 18+, Altarum Healthcare Value Hub's Consumer Healthcare Experience State Survey

Table 2

Percent of Adults who Rationed Care, by Race/Ethnicity, Income and Region

Race/Ethnicity	Foregoing Care	EITHER DID NOT FILL A PRESCRIPTION, CUT PILLS IN HALF OR SKIPPED A DOSE DUE TO COST CONCERNS
Black/African American	66%	36%
Hispanic/Latino	61%	33%
White	41%	19%
Other Race (Asian, Native American/Native Alaskan, Native Hawaiian/Pacific Islander)	41%	17%
Ілсоме		
Less than \$50,000	53%	26%
\$50,000 - \$75,000	52%	19%
\$75,001 - \$99,999	45%	22%
More Than \$100,000	39%	19%
REGION		
Boston	60%	34%
Northeast	41%	16%
Southeast	47%	23%
CENTRAL AND WEST	46%	22%

Source: 2021 Poll of Massachusetts Adults, Ages 18+, Altarum Healthcare Value Hub's Consumer Healthcare Experience State Survey

DISSATISFACTION WITH THE HEALTH SYSTEM AND SUPPORT FOR CHANGE

In light of these healthcare affordability concerns, it is not surprising that Massachusetts residents are extremely dissatisfied with the health system. Statewide:

- Just 32% agreed or strongly agreed that "we have a great healthcare system in the U.S.,"
- While 69% agreed or strongly agreed that "the system needs to change."

Massachusetts residents see government as the key stakeholder that needs to act to address health system problems. Moreover, addressing healthcare problems is a top priority that Massachusetts residents want their elected representatives to work on.

At the beginning of the survey, respondents were asked what issues the government should address in the upcoming year. The top vote getters were:

- 58%-Healthcare
- 57%-Economy/Joblessness
- **37%**—Taxes

The economic woes brought on by the COVID crisis likely contributed to *"Economy/Joblessness"* as a primary concern, but addressing healthcare remains the top priority for Massachusetts adults.

When asked about the top three *healthcare* priorities the government should work on, top vote getters were:

- 47%-Address high healthcare costs, including prescription drugs
- 38%-Get health insurance to those who cannot afford coverage
- 36%—Preserve consumer protections preventing people from being denied coverage or charged more for having a pre-existing medical condition.

Of more than 20 options, Massachusetts adults believe the reason for high healthcare costs is unfair prices charged by powerful industry stakeholders:

- 70%—Drug companies charging too much money
- 66%—Insurance companies charging too much money
- 65%—Hospitals charging too much money

When asked about "Expanding health insurance options so that everyone can afford quality coverage," 89% of respondents agreed or strongly agreed with this policy as a means of improving affordability, with high levels of support across party lines. In addition, 86% of respondents agreed or strongly agreed with the policy option, "Set standard payment to hospitals for specific procedures."

SUPPORT FOR ACTION ACROSS PARTY LINES

There is also remarkable support for change regardless of respondents' political affiliation (see Table 3).

The high burden of healthcare affordability, along with high levels of support for change, suggest that elected leaders and other stakeholders need to make addressing this consumer burden a top priority.

Table 3

Percent Who Agreed/Strongly Agreed, by Political Affiliation

Selected Survey Statements/Questions	Total Percent of Respondents	GENERALLY SPEAKING, DO YOU THINK OF YOURSELF			
	RESPONDENTS	REPUBLICAN	DEMOCRAT	Neither	
"WE HAVE GREAT HEALTHCARE SYSTEM IN THE U.S."	32%	36%	31%	32%	
"The U.S. HEALTHCARE SYSTEM NEEDS TO CHANGE."	69%	61%	75%	66%	
MAJOR REASON FOR RISING HEALTHCARE COSTS: DRUG COMPANIES CHARGING TOO MUCH MONEY	70%	65%	74%	68%	
Major reason for rising healthcare costs: Insurance companies charging too much money	66%	60^	75%	61%	
MAJOR REASON FOR RISING HEALTHCARE COSTS: HOSPITALS CHARGING TOO MUCH MONEY	65%	64%	68%	63%	
The government should expand health insurance options so that everyone can afford quality coverage	89%	79%	93%	88%	
The government should set standard payment to hospitals for specific procedures	86%	76%	91%	85%	

Source: 2021 Poll of Massachusetts Adults, Ages 18+, Altarum Healthcare Value Hub's Consumer Healthcare Experience State Survey

Notes

- 1. Of the current 46% of Massachusetts adults who encountered one or more cost-related barriers to getting healthcare during the prior 12 months, 16% did not fill a prescription, while 13% cut pills in half or skipped doses of medicine due to cost.
- 2. COVID-19 is the disease caused by the coronavirus, which was characterized as a pandemic by the World Health Organization on March 11, 2020. For a comparison of how respondents from Connecticut, Kentucky, Mississippi and NewJersey answered our COVID questions, please see Healthcare Value Hub, <u>How COVID Has Shaped</u> <u>Residents' Broader Attitudes Towards the Health System</u>, Data Brief No. 86.
- 3. Median household income in Massachusetts was \$81,215 (2015-2019). U.S. Census, Quick Facts. Retrieved from: U.S. Census Bureau QuickFacts: Massachusetts

Methodology

Altarum's Consumer Healthcare Experience State Survey (CHESS) is designed to elicit respondents' unbiased views on a wide range of health system issues, including confidence using the health system, financial burden and views on fixes that might be needed.

The survey used a web panel from Dynata with a demographically balanced sample of approximately 1,250 respondents who live in Massachusetts. The survey was conducted in English or Spanish and restricted to adults ages 18 and older. Respondents who finished the survey in less than half the median time were excluded from the final sample, leaving 1,158 cases for analysis. After those exclusions, the demographic composition of respondents was as follows, although not all demographic information has complete response rates:

DEMOGRAPHIC CHARACTERISTIC	FREQUENCY	PERCENTAGE	Demographic Characteristic	FREQUENCY	P
Household Income			Gender		+
Under \$20K	145	13%	Male	437	+
\$20K - \$30K	103	9%	Female	721	+
\$30K - \$40K	112	10%	Insurance Status		\uparrow
\$40K - \$50K	100	9%	HEALTH INSURANCE THROUGH EMPLOYER OR FAMILY MEMBER'S	489	+
\$50K - \$60K	111	10%	EMPLOYER		
\$60K - \$75K	119	10%	Health insurance I buy on my own	93	
\$75K - \$100K	172	15%	Medicare	290	
\$100K - \$150K	191	16%	Medicaid (MassHealth)	216	
\$150K+	105	9%	TRICARE/MILITARY HEALTH SYSTEM	14	
Party Affiliation			DEPARTMENT OF VETERANS AFFAIRS (VA) HEALTH CARE	13	T
Republican	185	16%	NO COVERAGE OF ANY TYPE	19	t
Democrat	497	43%	I don't know	24	T
Neither	476	41%	RACE/ETHNICITY		T
Age			American Indian or Native Alaskan	25	T
18-24	226	20%	Asian	81	
25-34	201	18%	Black or African American	127	T
35-44	155	14%	Native Hawaiian or Other Pacific Islander	15	T
45-54	156	14%	WHITE	879	
55-64	209	18%	Prefer Not to Answer	40	
65+	196	17%	Two or More Races	32	
Health Status					
Excellent	158	14%	Hispanic or Latino Origin – Yes	204	
Very Good	421	36%	Hispanic or Latino Origin - No	954	
Good	414	36%			
Fair	135	12%			
Poor	30	3%			

Demographic Composition of Survey Respondents

Source: 2021 Poll of Massachusetts Adults, Ages 18+, Altarum Healthcare Value Hub's Consumer Healthcare Experience State Survey

Note: Percentages in the body of the brief are based on weighted values, while the data presented in the demographic table is unweighted, except for race/ethnicity data.





ABOUT ALTARUM'S HEALTHCARE VALUE HUB

With support from Arnold Ventures, the Healthcare Value Hub provides free, timely information about the policies and practices that address high healthcare costs and poor quality, bringing better value to consumers. The Hub is part of Altarum, a nonprofit organization with the mission of creating a better, more sustainable future for all Americans by applying research-based and field-tested solutions that transform our systems of health and healthcare.

Contact the Hub: 2000 M Street, NW, Suite 400, Washington, DC 20036 (202) 828-5100 | www.HealthcareValueHub.org | @HealthValueHub